





ACCESSORIES ___

TOYOTA ACCESSORIES













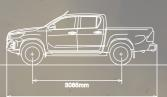




SPECIFICATIONS	Grade	Adventure Grade	
	Drive train	4x4	
Dimensions & Weight			
Overall	LxWxH mm	5,325 x 1,855 x 1,815	
Wheelbase	mm	3,085	
Tread	Front / Rear mm	1,540 / 1,550	
Minimum running ground clearance mm		310	
Minimum turning radius	Tire m	6.4	
Gross vehicle weight	Total kg	2,910	
Curb weight	Total min. options kg	2,075	
	Total max. options kg	2,110	
Seating capacity	Persons	5	
Deck size	LxWxH mm	1,571 x 1,646 x 485	
Engine			
Engine model code		1GD-FTV (2.8-liter VN turbo diesel with inter cooler)	
Engine type		4 cylinders, In-line type 16-valve DOHC	
Displacement	C.C.	2,755	
Bore x stroke mm		92.0 x 103.6	
Compression ratio		15.6	
Max. output (SAE net) kW/rpm		150 / 3,400	
Max. torque (SAE net) Nm/rpm		500 / 1,600-2,800	
Fuel system		Fuel injection	
Fuel type		Diesel	
Fuel tank capacity	liters	80	
Chassis			
Transmission type		6-speed automatic transmission	
Suspension	Front / Rear	Double wishbone / Leaf spring rigid axle	
Brake type	Front / Rear	Ventilated disc brake with fixed caliper 4-cylinder / Leading-trailing drum brake	
Tires		265 / 60R18	
Wheels		Aluminum wheel (exclusively Adventure grade)	
Steering gear type		Rack & pinion	

Standard equipme	ent (Exterior)	
Headlamps		LED (exclusively Adventure grade)
Front fog & driving lamp		With (LED)
Daytime running light system		With
Rear combination lamps		LED
Outside rear view mirror		Adventure black paint (electric remote + retractable + sideturn + welcome light)
Mudguard		With (front + rear)
Deck bar		With
Bed liner		With
Standard equipme	ent (Interior)	
Steering switch		Audio & tel & voice recognition + multi-information display + adaptive cruise control + lane departure alert
Steering column		Tilt & telescopic electric lock
Drive mode switch		With (eco + power)
Part-time transfer switch		Switch (2WD-4WD)
Cruise control		Adaptive cruise control
Multi-information display		With (color TFT)
Economy meter		With (eco lamp + zone display)
Front seat		Power driver seat
Rear seat		60:40 separate, tip-up
Seat cover material		Leather (exclusively Adventure grade)
Audio system		8-inch display audio (Apple CarPlay ™ + Android Auto ™)
Speaker system		6 speakers
Air conditioning		Automatic air conditioner
Starting system		Push start switch
Wireless door lock		With (smart entry system + answer back system)
Accessory connector		DC 12V x 2
Safety system		
Toyota Safety Sense	Pre-collision System (PCS)	With
	Dynamic Radar Cruise Control (DRCC)	With
	Lane Departure Alert (LDA)	With
Downhill Assist Control (DAC)		With
Limited Slip Differential (LSD)		With
SRS airbags		Driver + passenger, driver's knee, side, curtain-shield
Anti-lock Brake System (ABS)		With
Vehicle Stability Control (VSC)		With
Hill-start Assist Control (HAC)		With
Trailer Sway Control (TSC)		With
Emergency brake signal		With
Clearance & back sonar		With
Back monitor		With











TOYOTA MYANMAR SALES (TMYS)

OFFICIAL DEALER

www.toyota-myanmar.com





•











WHEELS

Exclusive 18 inch aluminium wheels in machined-black finish, together with the large overfenders, provide a sure footed, go-anywhere look for the Adventure Grade.



LED HEADLAMPS AND FOG LAMPS

LED headlamps and LED fog lamps are combined in a tough, black-out themed front fascia.




The black deck bar and bed liner help enhance the looks and functionality of the cargo bed.





INTERIOR DESIGN

Perforated leather seats and exclusive use of black metallic and black chrome ornamentation enhance the sporty atmosphere.



EXCEPTIONAL POWER, OUTSTANDING PERFORMANCE



DRIVE MODE SWITCH

Allows the driver to select ECO mode for optimum economy or POWER mode for enhanced



Delivers exceptional performance with great ride comfort and fuel economy in all driving conditions.



PART-TIME TRANSFER SWITCH

Highlighting driver-friendly operation, you can switch between 2WD and 4WD by simply turning the dial switch, ever

1GD - FTV

Turbo diesel engines feature direct fuel injection by common rail into the cylinders. This precisely controls the air-fuel ratio, contributing to the excellent response and fuel efficiency.

2.8-liter VN Turbo Diesel with Inter Cooler 150kW/3400rpm



WORLD-CLASS SAFETY TECHNOLOGY FOR MAXIMUM PEACE OF MIND



SAFETY

Vehicle Stability Control (VSC)



Anti-lock Braking System (ABS)



Hill-start Assist Control (HAC)



Emergency Brake Signal



Control (DAC)


TOYOTA SAFETY SENSE





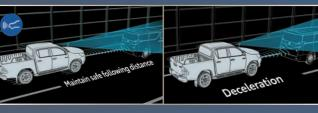


Pre-collision System (PCS)
Dynamic Radar Cruise Control (DRCC)
Lane Departure Alert (LDA)



PRE-COLLISION

camera sensors and applies the brakes to help minimize collision damage.



DYNAMIC RADAR CRUISE CONTROL (DRCC)

SYSTEM (PCS)

Detects vehicles on the road ahead

CONTROL (DRCC)

Keeps the vehicle traveling at a preset speed and automatically adjusts

Detects white lane division lines on by using millimeter-wave radar and the speed to maintain a safe distance from the vehicle in front.



(



LANE DEPARTURE ALERT (LDA)

the road with a camera. In the event of a possible lane departure, LDA helps prevent unintentional lane changes by warning the driver with a buzzer and indicator.



LUXURY IN DETAILS, WHERE ELEGANCE MEETS COMFORT



8 INCH DISPLAY AUDIO

- New 8 inch display audio unit is equipped.
- Enlarged screen (8 inch) Mechanical buttons and dials
- for enhanced operability Supports Apple CarPlay™/
- Android Auto™



PUSH START

Lets you start the engine simply by pushing a button.





POWER DRIVER SEAT Exclusively designed double cab front seats provide a tough appearance as well as ample support. In addition, Adventure Grade model is equipped with perforated leather seats.



SPACIOUS DECK Effective length and width of the deck realize great usability when carrying a wide range of cargo.

EXTERIOR COLORS

AIR CONDITIONER



SUPER WHITE II (040)



WHITE PEARL CRYSTAL SHINE (070)



ATTITUDE BLACK MICA (218)



EMOTIONAL RED II (3U5)



DARK BLUE MICA







 \bigcirc